# BLODGETT

### **DFG-200**

## Full-Size, Bakery Depth Dual Flow Gas Convection Oven



#### **OPTIONS AND ACCESSORIES**

(AT ADDITIONAL CHARGE)

- Legs, casters & stands
  - ☐ 6" (152mm) seismic legs
  - □ 6" (152mm) casters
  - ☐ 4" (102mm) low profile casters (double only)
  - 25" (635mm) stainless steel stand w/rack guides
  - 29" (737mm) stainless steel, fully welded open stand with pan supports
- Gas hose w/quick disconnect restraining device
  - □ 48" (1219mm) hose
  - □ 36" (914mm) hose
- □ SSI-M Solid state infinite control w/manual timer
- ☐ Stainless steel oven liner
- Extra oven racks
- ☐ Stainless steel solid back panel
- ☐ Gas manifold (for double sections)
- ☐ Prison package (includes security control panel and stainless steel back)
- Flue connector

#### **OPTIONS AND ACCESSORIES**

(AT NO ADDITIONAL CHARGE)

■ Solid stainless steel doors

Project _	
Item No	
Quantity	

Extra depth baking compartment - accepts five 18" x 26" standard full-size baking pans in left-to-right or front-to-back positions.

All data is shown per oven section, unless otherwise indicated.

Refer to operator manual specification chart for listed model names.

#### **EXTERIOR CONSTRUCTION**

- Full angle-iron frame
- Stainless steel front, top, and sides
- Dual pane thermal glass windows encased in stainless steel door frames
- Powder coated door handle with simultaneous door operation
- Triple-mounted pressure lock door design with turnbuckle assembly
- Modular slide out front control panel for easy access
- Solid mineral fiber insulation at top, back, sides and bottom

#### INTERIOR CONSTRUCTION

- Double-sided porcelainized baking compartment liner (14 gauge) for easy cleaning
- Aluminized steel combustion chamber
- Dual inlet blower wheel
- Five chrome-plated racks, eleven rack positions with a minimum of 1-5/8" (41 mm) spacing

#### **OPERATION**

- Dual Flow Gas system combines direct and indirect heat
- Electronic spark ignition control system
- Removable dual tube burners
- Pressure regulator
- Manual gas service cut-off switch located on the front of the control panel
- Air mixers with adjustable air shutters
- Solid state thermostat with temperature control range of 200°F (93°C) to 500°F (260°C)
- Two speed fan motor
- 1/2 horsepower blower motor with automatic thermal overload protection
- Control area cooling fan
- Interior lights

#### STANDARD FEATURES

- SSD Solid state digital control with LED display, Cook & Hold and Pulse Plus®
- 25" (635mm) adjustable stainless steel legs (for single units)
- 6" (152mm) adjustable stainless steel legs (for double sections)
- Draft diverter or draft hood for venting (select one)
- Three year parts and two year labor warranty
- Five year limited oven door warranty\*


\* For all international markets, contact your local distributor.

NOTE: The company reserves the right to make substitutions of components without prior notice



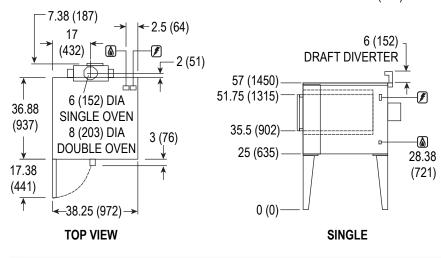


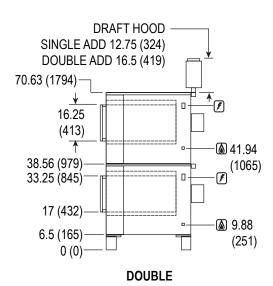
#### **DFG-200**



APPROVAL/STAMP

#### DIMENSIONS ARE IN INCHES (MM)





SHORT FORM SPECIFICATIONS Provide Blodgett full-size convection oven model DFG-200, (single/double) compartment. Each compartment shall have (porcelainized/stainless) steel liner and shall accept five 18" x 26" standard full-size bake pans in left-to-right or front-to-back positions. Stainless steel front, top and sides. Doors shall (be solid stainless steel/have dual pane thermal glass windows) with single powder coated handle and simultaneous operation. Unit shall be gas heated with electronic spark ignition and shall cook by means of a dual-flow system combining direct and indirect heat with a gas shutoff switch on the front of the control panel. Air in baking chamber distributed by dual inlet blower wheel powered by a two-speed, 1/2 HP motor with thermal overload protection. Each chamber shall be fitted with two commercial lamps, and five chrome-plated removable racks. Control panel shall be recessed with solid state digital control with LED display, Cook & Hold and Pulse Plus. Provide three year parts, two year labor and five year door warranty. Provide options and accessories as indicated.

#### **DIMENSIONS**

**Floor space** 38-1/4" (972mm) W x 36-7/8" (937mm) D

**Interior** 29" (737mm) W x 20" (508mm) H x 28-1/4" (718mm) D

If oven is on casters

Single Add 4-1/2" (114mm) to height

Double Height dimensions remain the same

Double Low Profile Subtract 2.5" (64mm) from all height dimensions

#### PRODUCT CLEARANCE

#### From combustible and non-combustible construction

6" (152mm)

#### MINIMUM ENTRY CLEARANCE

**Uncrated** 32-1/16" (814mm) **Crated** 37-1/2" (953mm)

#### SHIPPING INFORMATION

#### Approx. Weight

Single 617 lbs. (280 kg) Double 1329 lbs. (541 kg)

#### **Crate Size**

37-1/2" (952mm) x 43-1/2" (1105mm) x 51-3/4" (1315mm) (2 crates required for double)

#### **GAS SUPPLY** (per section)

3/4" NPT

#### Inlet Pressure

Natural Gas 7.0" W.C. min. - 10.5" W.C. max. Propane 11.0" W.C. min. - 13.0" W.C. max.

#### Manifold Pressure

Natural Gas 3.5" W.C. Propane 10" W.C.

#### **MAXIMUM INPUT**

60,000 BTU/hr (14.6 Kw) per oven section

#### **POWER SUPPLY**

3-wire, 6 Amp, 115 VAC, 1 phase, 60 Hz. 1/2 H.P., 2 speed motor, 1120 and 1710 RPM

2-wire, 3 Amp, 220/240VAC, 1 phase, 50 Hz. 1/2 H.P., 1 speed motor, 1440 RPM

6' (1.8m) electric cord set furnished on 115 VAC ovens only.